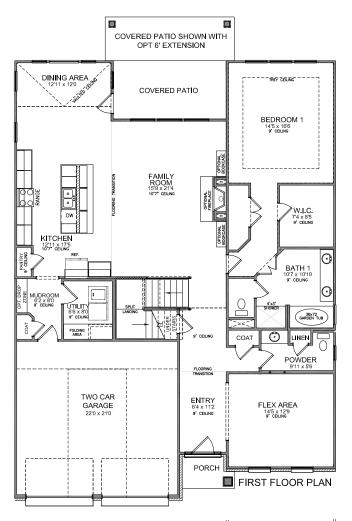
Newcomb II =



Elevation A



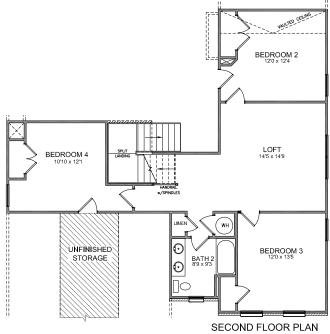
Newcomb II =





42x72 DROP IN GARDEN TUB, AND 4'x3'8 FULLY TILED SHOWER WITH GLASS RETURN PANEL



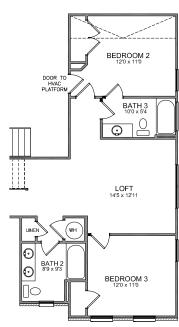


CENTRAL KENTUCKY

Bluegrass

Lexington Area

859.245.1179



2ND FLOOR w/OPT. 3RD BATH

LOUISVILLE AREA Berkshire Hathaway Home Services Christie's International Real Estate Parks and Weisberg Realtors 502.238.1890

KNOXVILLE AREA Realty Executives Associates 865.693.3232



Basement and options will cause variances in floor plans. Contact your sales associate for more information. Because we are constantly working to improve our homes, floor plans are subject to change without notice.

